Workiva Introductions



Stephen Budd
Director of Partner
Enablement and
Delivery



Ernest Anunciacion
Director of Product
Marketing



Wade Hays
Director of
Process
Engineering



David Ahonen
Senior Solution
Engineer



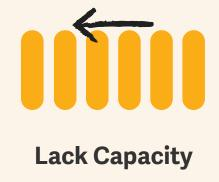
Agenda

- 1 Why Audit Analytics
- 2 Defining Audit Analytics
- 3 Benefits of Audit Analytics
- 4 Audit Analytics Process
- **5** Demo

The Audit Analytics Challenge




Too Complicated





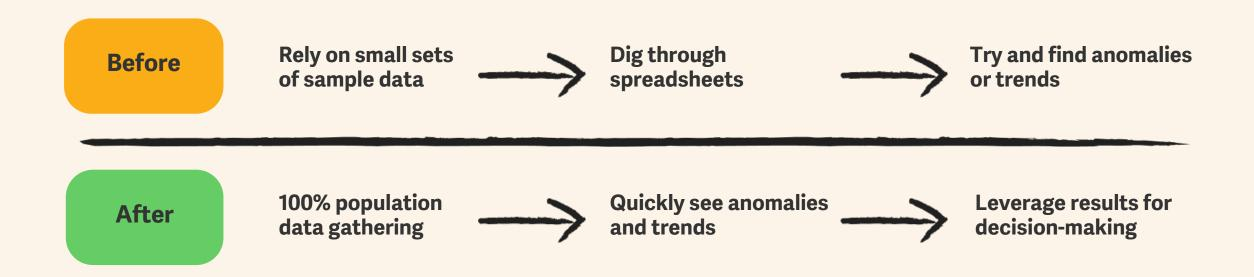
Time-Consuming



Lack Tools



Audit Analytics Defined



Audit analytics is the process of gathering and analyzing data and using the results to make better, informed decisions.



Benefits of Audit Analytics

Greater Audit Efficiency



Focus your energy on higher value-added activities

Access Source Systems Directly



Eliminate the waste from the data request process

The Right Data at the Right Time



Generate stronger conclusions leading to better decisions

Greater Risk Coverage



Increase value by managing and monitoring risks in real-time



Connect

Prepare

Report











MetricStream





Basic / Starting Point



Excel Sync Plugin



SFTP / Upload csv files to table

Advanced Cloud / On Prem Systems



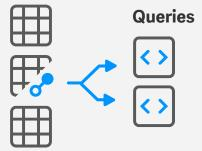
Out of the box Connectors



Open API

Advanced Data Preparation

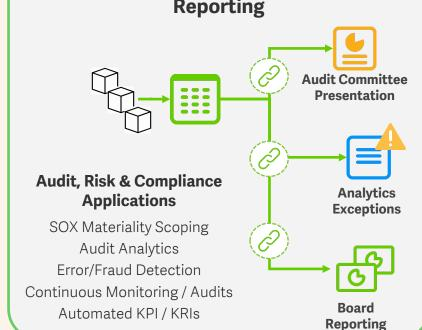
Tables



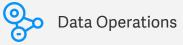
Data Services

Validation / Normalization Calculations & Queries Scheduling / Workflow Storage & Mapping

Data Visualizations & Automated Reporting



Automate (Chains)







DEMO



Audit, Risk & Compliance Day | April 27, 2021

Risk Agility — Made Simple

Join audit, risk, and compliance professionals from across the globe as we uncover what it means to simplify work and break through the barriers holding you back from being agile to a fast-changing world. Save your spot for the event of the year—it's free, including 4 CPEs. Register now.

